البنك التجاري للخدمات المالية (ذ.م.م.) ص.ب ٣٢٣٢، الدوحة، قطر هاتف: ۲۲۵۵ ۹333 3۷۴+ فاكس: ٨٧٥١ ع٤٤٤ ع٧٠+



November 09, 2022

GLOBAL MARKETS

Indices	Closing	Cha	inge	Perforn	nance
indices	Level	Value	(%)	MTD (%)	YTD (%)
Global					
S&P 500	3,828.1	21.3	0.6	(0.7)	(19.7)
Dow Jones Ind. Average	33,160.8	333.8	1.0	1.6	(8.7)
Nasdaq 100	11,059.5	82.5	8.0	(2.0)	(32.2)
FTSE 100	7,306.1	6.2	0.1	1.7	(1.1)
DAX 30	13,688.8	155.2	1.1	2.6	(13.8)
CAC 40	6,441.5	24.9	0.4	1.8	(9.9)
BIST 100	4,360.3	28.6	0.7	7.5	134.7
Nikkei	27,872.1	344.5	1.3	(0.5)	(4.4)
Hang Seng	16,557.3	(38.6)	(0.2)	7.4	(29.1
Shanghai Composite	3,064.5	(13.3)	(0.4)	3.7	(15.4)
BSE Sensex	61,185.2	234.8	0.4	0.1	5.0
GCC					
QE Index	12,633.0	63.5	0.5	1.4	8.1
Saudi Arabia (TASI)	11,486.5	(112.2)	(1.0)	0.6	2.8
UAE (ADX)	10,600.0	(6.7)	(0.1)	1.8	25.0
UAE (DFM)	3,384.3	5.4	0.2	1.6	5.7
Kuwait (KSE)	7,496.4	20.9	0.3	1.5	6.1
Oman (MSM)	4,421.2	13.3	0.3	0.4	6.7
Bahrain (BAX)	1,864.7	2.1	0.1	(0.1)	3.6
MSCI GCC	762.8	14.3	1.9	1.2	3.1
Dow Jones Islamic	4,688.8	27.5	0.6	(0.7)	(27.4)
Commodity					
Brent (USD/bbl)	95.4	(2.6)	(2.6)	0.6	22.6
WTI (USD/bbl)	88.9	(2.9)	(3.1)	2.8	18.2
Natural Gas (USD/mmBTU)	6.1	(0.8)	(11.6)	(3.4)	64.6
Gold Spot (USD/t oz.)	1,712.1	35.6	2.1	4.7	(6.3)
Copper (USD/lb)	3.7	0.1	2.1	8.6	(16.8

QATAR MARKET OVERVIEW

GCC Fundamentals	P/E (x)	P/B (x)	Dividend Yield (%)	Value Traded (USD mn)
Qatar All Share	14.2	1.5	3.5	154.1
DSM 20	14.1	1.6	3.6	139.6
Saudi Arabia (TASI)	17.4	2.7	3.0	1,564.4
UAE (ADX)	19.9	2.9	1.9	248.5
UAE (DFM)	9.1	1.1	3.2	92.5
Kuwait (KSE)	13.3	1.7	2.7	252.8
Oman (MSM)	11.9	0.9	4.7	4.0
Bahrain (BAX)	7.1	1.0	0.0	1.4

Qatar Trading Activity	Close	Close 1D Change		Perforr	Performance		P/E	
	Price Value (%) YTD YoY (%) (%)		YoY (%)	('000)	TTM			
Top Gainers								
MANNAI CORP	8.2	0.4	4.7	72.8	69.2	676.1	133.1	
MEDICARE GROUP	6.9	0.2	3.3	(18.5)	(18.0)	88.5	23.9	
ALKHALEEJ GROU	2.6	0.1	3.3	(27.1)	(39.1)	599.1	15.6	
OOREDOO QSC	10.3	0.3	3.0	46.7	47.1	4,198.0	11.6	
BALADNA COMPAN	1.8	0.1	2.9	23.9	15.1	17,793.8	38.9	
Top Losers								
QA ISLAMIC INS	8.7	(0.2)	(2.6)	8.3	9.8	19.9	12.0	
WIDAM FOOD CO	2.5	(0.1)	(2.0)	(30.1)	(37.6)	76.3	NA	
AAMAL HOLDING	1.1	(0.0)	(1.9)	(2.7)	(7.9)	456.9	18.8	
AL MEERA CONSM	17.1	(0.2)	(1.0)	(12.8)	(10.6)	55.8	18.0	
QA INTL IS BK	12.2	(0.1)	(1.0)	32.0	24.9	1,492.6	19.2	

Source: Refinitiv Eikon; Note: Prices are in local currency.

MARKET COMMENTARY

Wall Street ended higher on Tuesday during voting in midterm elections that will determine control of the US Congress, with investors betting on a political stalemate that could prevent major policy changes. The DJIA rose 1.0%, the S&P 500 gained 0.6% and the Nasdaq 100 added 0.8%.

European shares hit an eight-week closing high as investors hoped for a market-friendly outcome from the US midterm elections. The STOXX 600 index closed up 0.8% after moving in a narrow range for most of the day.

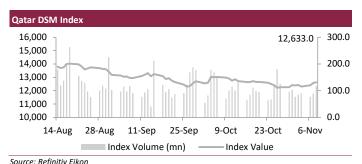
Japan's Nikkei index ended 1.3% up, near eight-week high on Tuesday, as investors scooped up chips and other technology stocks. China stocks closed lower as COVID-19 cases in the country surged to a half-year high and as some investors booked profits after a recent rally.

GCC

Saudi Arabia's benchmark index dropped 1%, snapped a two-session gaining streak to close lower on Tuesday, as oil prices slipped, dragged down by a 2.3% fall in the Saudi National Bank. Dubai's main share index added 0.2% ahead of the US midterm elections, helped by a 0.6% rise in Emaar Properties and a 0.8% increase in utility firm DEWA. In Abu Dhabi, the index eased from record highs to close 0.1% lower, as traders moved to secure their gains.

Qatar

Qatar's benchmark index finished 0.5% higher, boosted by Mannai Corporation (+4.7%) and The Qatar Medicare Group (+3.3%) were the top gainers of the day. Out of the 46 traded stocks, 31 advanced, 10 declined and 5 remained unchanged. Total traded volume in the market was higher than the previous trading session. The Telecoms index advanced 2.8% and the Real Estate index increased by 1.1% while the Insurance index lower by 0.1%.



QE Sector Indices	Closing Level	1D Change (%)
Banks & Financial Services	5,298.9	(0.0)
Consumer Goods & Services	8,758.1	0.8
Industrials	4,410.7	0.7
Insurance	2,361.2	(0.1)
Real Estate	1,842.0	1.1
Telecoms	1,464.0	2.8
Transportation	4,647.2	0.9
Source: Refinitiv Eikon		

bourter regiment zinon		
Qatar Trading Summary	Buy (%)	Sell (%)
Qatari Individuals	27.2	27.9
Qatari Institutions	26.8	36.2
Qatari – Total	54.0	64.1
Foreign Individuals	13.8	13.8
Foreign Institutions	32.1	22.1
Foreign – Total	46.0	35.9

Source: Qatar Exchange

Tel: +974 4449 5522 Fax: +974 444 19578 **البنك التجاري للخدمات المالية (ذ.م.م.)** ص.ب ٢٣٢٣، الدوحة، قطر هاتف: ٩٧٢٢ ع٩٧٤ + فاكس: ٩٧٧٨ ع٩٧٤ +



November 09, 2022

GLOBAL NEWS

- Lordstown Motors Corp. agreed to sell a substantial stake and give two board seats to manufacturing partner Foxconn Technology Group, replacing a previous arrangement for electric-vehicle production with a new deal. (Source: Bloomberg)
- Agnico Eagle Mines and Pan American Silver Corp have clinched a USD 4.8bn cash-and-shares deal to buy rival Canadian miner Yamana Gold Inc after it ditched an offer from South Africa's Gold Fields. (Source: Reuters)
- Britain is looking to work more closely with countries such as the United States over gas supplies to help manage volatility in energy prices, Prime Minister Rishi Sunak's spokesman said. (Source: Reuters)
- Adidas AG appointed former Puma SE Chief Executive Officer Bjorn Gulden as its next CEO as the company seeks to move on from a crisis over its partnership with rapper Ye. (Source: Bloomberg)
- Japan's cabinet approved a JPY 29.1tn (USD 198bn) extra budget to fund an economic stimulus package that aims to ease the impact of inflation on people and companies. (Source: Bloomberg)
- A Japanese investment fund has secured about JPY 1tn (USD 6.8bn) to buy out Toshiba and has notified the embattled conglomerate that the amount was offered by a group of more than 10 Japanese companies, according to sources. (Source: Mainichi)
- The total quantity of freight transported by the China-Laos Railway had exceeded 10mn tons as of Monday. Among the total, the crossborder cargo transportation volume topped 1.8mn tons, with its value hitting CNY 12bn (USD 1.7bn), according to China Railway's Kunming bureau. (Source: China Daily)
- Renault SA and China's Geely have agreed to launch a new, equally held joint venture that will supply gasoline engines and hybrid technology to the brands they own and other automakers, the two companies said in a statement. (Source: Reuters)
- Turkey has started paying for some its natural gas from Russia in RUB, Turkish Energy Minister Fatih Donmez said on Tuesday. (Source: Reuters)

GCC NEWS

- Dubai's master-developer Nakheel has secured AED 17bn (USD 4.6bn) in financing from three local lenders as it looks to push ahead with the development of new projects, including Dubai Islands. The loan facility includes refinancing of AED 11bn and additional funds of AED 6bn. (Source: Zawya)
- Dubai long-haul operator Emirates Airline is investing in new Boeing freighters to boost its air cargo fleet. The airline confirmed on Tuesday a firm order for five new Boeing 777-200 LR freighter aircraft in a deal worth USD 1.7bn at list prices. (Source: Zawya)
- DP World has signed a lease and collaboration agreement with UAE-based food producer IFFCO, for an edible oil packing plant in the Berbera Economic Zone in Somaliland. (Source: Khaleej Times)
- Emirates Central Cooling Systems Corporation has raised the number of shares in the retail tranche of its IPO, citing strong demand and oversubscription from investors. Ordinary shares for retail investors in the first tranche have been raised to 300mn, up from 100mn earlier. (Source: Zawya)
- The Middle East, Africa & Asia Crypto & Blockchain Association (MEAACBA) has launched its business in Abu Dhabi, a pivotal step forward in the development of accessible, transparent, and compliant crypto-blockchain ecosystems. (Source: Mubasher)
- Brazilian soccer league LIBRA is in talks to sell a stake to UAE's Mubadala Capital, according to a league statement released on

- Tuesday. Mubadala is expected to pay around BRL 5bn (USD 971mn) for a 20% stake. (Source: Reuters)
- International Holding Company reported a 236% surge in profit for 9M-22 at AED 24bn, it announced on Tuesday. Revenue climbed to AED 34.3bn, up 87%, compared to Q3-21. (Source: Gulf News)
- Saudi Arabia will contribute USD 2.5bn to the Middle East Green Initiative over the next 10 years and host its headquarters in the Kingdom, Crown Prince Mohammed bin Salman said on Monday. (Source: Arab News)
- Saudi Arabia has announced 66 new initiatives as part of its environmental plan at the UN global climate change summit taking place in the Egyptian resort town of Sharm El-Sheikh, officials said. (Source: Arab News)
- Saudi Arabia is committed to protecting 30 percent of its terrestrial and marine area by 2030, reiterated a top official at the UN Climate Change Conference, or COP27, being held in Sharm El-Sheikh, Egypt. (Source: Arab News)
- Saudi Arabia's Public Investment Fund is among suitors weighing a final bid for network towers being sold by Qatari telecom firm Ooredoo QPSC, people familiar with the matter said. (Source: Bloomberg)
- Saudi Aramco TotalEnergies Refining and Petrochemical Co. has introduced a pioneering process that enables chemical recycling of plastic waste-derived oil as a feedstock to the refinery. (Source: Arab News)
- ACWA Power Co. said its fully owned subsidiary, ACWA Power Management and Investments One Ltd., offered to purchase cash bonds up to USD 400mn on the Irish Stock Exchange. (Source: Arab News)
- Saudi master developer Emaar Economic City's losses for the first nine months of 2022 deepened by 15% to SAR 627mn (USD 167mn) from SAR 545mn during the same period last year, according to a bourse filing. (Source: Arab News)
- ▶ Leading regional officials and global aviation experts at the inaugural Saudi Airport Exhibition are putting spotlight on the kingdom's agenda for growth that will see USD 147bn expansion work on the air transport sector and upgrades of 29 airports in the country to cater to a total of 330mn travelers by 2030. (Source: Trade Arabia)
- Saudi cement volumes have surged 9.8% YoY in Q3-22, according to a statement by Riyadh-based leading financial services company Al Rajih Capital. (Source: Arab News)
- Oman Cables Industry has reiterated its commitment to the Sultanate's carbon neutrality vision and 2050 net-zero carbon plan. (Source: Times of Oman)
- Bahrain has announced two natural gas discoveries in the Al-Joubah and Al-Jawf reservoirs, state news agency BNA said on Tuesday. (Source: Reuters)
- G4S, the world's leading integrated security company, specializing in the provision of security services and solutions to customers and active in 85 markets, will be expanding its Bahrain operation investing over USD 3mn. (Source: Trade Arabia)

QATAR NEWS

- SADAD Payment Solutions has signed a cooperation and strategic partnership agreement with QNB, to develop the field of electronic financial payments and the financial technology sector in Qatar. (Source: The Peninsula)
- QIIB announced the launch of Samsung Wallet App to support digital payments using various QIIB debit and credit cards, while acting as a trusted source for customers to store their key documents and information into a single, secure, and convenient wallet. (Source: The Peninsula)

Commercial Bank Financial Services (L.L.C.)
PO Box 3232, Doha, State of Qatar
Tel: +974 4449 5522
Fax: +974 444 19578

البنك التجاري للخدمات المالية (ذ.م.م.) ص.ب ٢٣٣٣، الدوحة، قطر هاتف: ٩٧١٢ ع٩٧٤ ع٩٧٠ فاكس: ٩٧٧٨ ع٩٧٤ ع٩٧٨



November 09, 2022

FX RATES

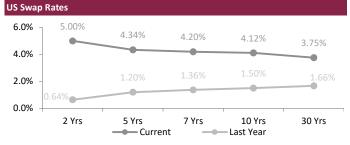
Currencies	Value	Currencies	Value
EUR/USD	1.0102	USD/QAR	3.6400
USD/JPY	145.6600	EUR/QAR	3.6771
GBP/USD	1.1566	JPY/QAR	0.0250
USD/CHF	0.9857	GBP/QAR	4.2100
USD/CAD	1.3426	CHF/QAR	3.6928
AUD/USD	0.6503	CAD/QAR	2.7112
NZD/USD	0.5954	AUD/QAR	2.3671
USD/INR	80.8700	INR/QAR	0.0450
USD/TRY	18.5284	TRY/QAR	0.1965
USD/ZAR	17.7014	ZAR/QAR	0.2056
USD/BRL	5.1440	BRL/QAR	0.7076
0 0 0 111 511			

Source: Refinitiv Eikon

INTERBANK OFFERING & US SWAP RATES

Duration	Overnight	1 Week	1 Month	3 Month	1 Year
LIBOR	3.82	0.08	3.86	4.56	5.61
EURIBOR	(0.65)	1.39	1.41	1.74	2.82
QAIBOR	2.25	2.25	2.35	2.45	2.75
SAIBOR	4.56	4.50	4.83	5.71	6.42
EIBOR	3.77	3.84	3.97	4.08	5.01
BMIBOR	4.62	4.85	5.55	5.72	6.33
KIBOR	2.44	3.38	3.56	4.00	4.44

Source: Refinitiv Eikon



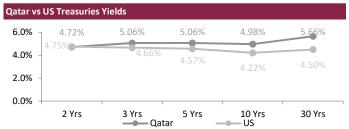
Source: Refinitiv Eikon

FX Commentary

The USD slid on Tuesday but a strong reading of the CPI later this week could reverse the currency's slide. Traders kept an eye on US midterm elections, whose outcome may usher in an era of divided government in Washington that would likely foil big social spending plans by Democrats. The US Dollar down 0.5% at 109.61.

The EUR/USD traded up 0.5% at 1.0072 as rising German bond yields strengthened the EUR. The GBP/USD went up 0.2% at 1.1536. The USD/JPY traded down 0.7% at 145.66 as foreign exchange reserves declined further in October. The USD/CNY traded up 0.3% at 7.2485 amid waning hopes that the Chinese government will scale back its zero-COVID policy soon. The USD/CAD went down 0.5% at 1.3426. The AUD/USD traded up 0.4% at 0.6503 and the NZD/USD traded up 0.3% at 0.5954.

SOVEREIGN YIELD CURVES & CDS SPREAD



Source: Refinitiv Eikon, Investing.com

5 Years CDS	Spread	6M Change
US	30.0	14.0
UK	29.0	16.5
Germany	25.0	11.9
France	32.5	9.0
Italy	144.3	10.0
Greece	156.3	2.7
Russia	12,840.2	6,199.7
Japan	30.3	10.0

5 Years CDS	Spread 6N	1 Change
Turkey	614.0	(64.9)
Brazil	254.0	10.1
Egypt	1,114.5	247.5
Abu Dhabi	56.2	(7.1)
Bahrain	268.2	(33.9)
Dubai	109.9	9.9
Qatar	56.7	(5.6)
Saudi Arabia	66.1	(4.1)

Source: Refinitiv Eikon, worldgovernmentbonds.com

ECONOMIC CALENDAR

	TITLE OF REELIE				
Time	Country	Event	Period	Survey	Prior
14:00	Canada	Leading Index MoM	Oct	NA	-0.30%
19:00	Russia	CPI MoM	Oct	NA	0.1%
19:00	Russia	CPI YoY	Oct	NA	13.7%
02:50	Japan	M2 Money Supply	Oct	NA	1,20,92,45,300mn
14:00	Canada	Leading Index MoM	Oct	NA	-0.30%
02:50	Japan	Broad Money	Oct	NA	2,078.0tn
Source: Refi	initiv Eikon				

GCC COMPANY RESULTS

occ comi anti resocio							
Company Name	Revenues (mn)	YoY (%)	QoQ (%)	Net Profit (mn)	YoY (%)	QoQ (%)	
L'azurde Co for Jewelry	573.9	9.0	35.3	9.2	17.3	8.1	
BinDawood Holding Co	1182.5	9.7	-3.1	NA	NA	NA	
Al ELM Information Security Co	1167.0	20.7	12.3	NA	NA	NA	
Al Yah Satellite Comm Co	109.0	15.8	2.0	-10.2	NA	NA	
SA Pharm Ind and Med App Cor	357.0	14.4	14.9	NA	NA	NA	
Abu Dhabi National ins Co	432.6	5.1	5.3	80.6	-5.1	-21.2	
Saudi Company for Hardware	254.1	-13.8	1.2	NA	NA	NA	

Source: Refinitiv Eikon; Note: All figures are in local currency

البنك التجاري للخدمات المالية (ذ.م.م.) ص.ب ٢٣٣٣، الدوحة، قطر هاتف: ٩٧٤ ع٩٧٤ + فاكس: ٩٧٧٨ ع٩٧٤ +



November 09, 2022

QSE MAIN FINANCIAL INDICATORS (as on 08th November 2022)

Company (%)		Dividend Yield	P/B Ratio	P/E Ratio	EPS	BV/Share	Stock Price	
ONB	Company	(%)			(QR)			Company
Comm. Sank of Qatar	QNB							QNB
Comm. Sank of Qatar	Qatar Islamic Bank	2.30	2.24	16.04	1.42	10.47	25.00	المصرف
Ahil Bank	Comm. Bank of Qatar	2.52	1.04	12.65	0.50	5.95	6.34	التجاري
المدايد العلقائة الع	Doha Bank	3.47	0.47	8.99	0.23	4.60	2.16	بنك الدوحة
المدايد العلقائة الع	Ahli Bank	3.57	1.31	14.89	0.27	2.89	4.00	الاهلى
Rayan (4.4 1.47 26.06 0.22 3.20 3.83 1.55 1.55 1.55 1.55 1.55 1.55 1.55 1.55 1.55 1.55 1.55 1.55 1.55 1.55 1.55 1.55 1.55 1.55 1.55 1.55 1.55 1.55 1.55 1.55 1.55 1.55 1.55 1.55 1.55 1.55 1.55 1.55 1.55 1.55 1.55 1.55 1.55 1.55 1.55 1.55 1.55 1.55 1.55 1.55 1.55 1.55 1.55 1.55 1.55 1.55 1.55 1.55 1.55 1.55 1.55 1.55 1.55 1.55 1.55 1.55 1.55 1.55 1.55 1.55 1.55 1.55 1.55 1.55 1.55 1.55 1.55 1.55 1.55 1.55 1.55 1.55 1.55 1.55 1.55 1.55 1.55 1.55 1.55 1.55 1.55 1.55 1.55 1.55 1.55 1.55 1.55 1.55 1.55 1.55 1.55 1.55 1.55 1.55 1.55 1.55 1.55 1.55 1.55 1.55 1.55 1.55 1.55 1.55 1.55 1.55 1.55 1.55 1.55 1.55 1.55 1.55 1.55 1.55 1.55 1.55 1.55 1.55 1.55 1.55 1.55 1.55 1.55 1.55 1.55 1.55 1.55 1.55 1.55 1.55 1.55 1.55 1.55 1.55 1.55 1.55 1.55 1.55 1.55 1.55 1.55 1.55 1.55 1.55 1.55 1.55 1.55 1.55 1.55 1.55 1.55 1.55 1.55 1.55 1.55 1.55 1.55 1.55 1.55 1.55 1.55 1.55 1.55 1.55 1.55 1.55 1.55 1.55 1.55 1.55 1.55 1.55 1.55 1.55 1.55 1.55 1.55 1.55 1.55 1.55 1.55 1.55 1.55 1.55 1.55 1.55 1.55 1.55 1.55 1.55 1.55 1.55 1.55 1.55 1.55 1.55 1.55 1.55 1.55 1.55 1.55 1.55 1.55 1.55 1.55 1.55 1.55 1.55 1.55 1.55 1.55 1.55 1.55 1.55 1.55 1.55 1.55 1.55 1.55 1.55 1.55 1.55 1.55 1.55 1.55 1.55 1.55 1.55 1.55 1.55 1.55 1.55 1.55 1.55 1.55 1.55 1.55 1.55 1.55 1.55 1.55 1.55 1.55 1.55 1.55 1.55 1.55 1.55 1.55 1.55 1.55 1.55 1.55 1.55 1.55 1.55 1.55 1.55 1.55 1.55 1.55 1.55 1.55 1.55 1.55 1.55 1.55 1.55 1.55 1.55 1.55 1.55 1.55 1.55 1.55 1.55 1.55 1.55 1.55 1.55 1.55	Intl. Islamic Bank	3.08	2.06	19.23	0.59	5.75	12.16	
National Leasing 0.00 0.69 46.20 0.004 1.35 0.93 5.59 Dala 0.00 1.25 37.95 0.10 2.99 1.47 1.47 Part	Rayan	4.44	1.47	26.06	0.22	3.20	3.83	الريان
العادة 0.00 1.25 37.95 0.10 2.59 1.47 37.95 1.48 1.59 0.72 117.38 0.02 0.93 0.68 1.64 1.64 1.75 1.75 1.75 1.75 1.75 1.75 1.75 1.75 1.75 1.75 1.75 1.75 1.75 1.75 1.75 1.75 1.75 1.75 1.75 1.75 1.75 1.75 1.75 1.75 1.75 1.75 1.75 1.75 1.75 1.75 1.75 1.75 1.75 1.75 1.75 1.75 1.75 1.75 1.75 1.75 1.75 1.75 1.75 1.75 1.75 1.75 1.75 1.75 1.75 1.75 1.75 1.75 1.75 1.75 1.75 1.75 1.75 1.75 1.75 1.75 1.75 1.75 1.75 1.75 1.75 1.75 1.75 1.75 1.75 1.75 1.75 1.75 1.75 1.75 1.75 1.75 1.75 1.75 1.75 1.75 1.75 1.75 1.75 1.75 1.75 1.75 1.75 1.75 1.75 1.75 1.75 1.75 1.75 1.75 1.75 1.75 1.75 1.75 1.75 1.75 1.75 1.75 1.75 1.75 1.75 1.75 1.75 1.75 1.75 1.75 1.75 1.75 1.75 1.75 1.75 1.75 1.75 1.75 1.75 1.75 1.75 1.75 1.75 1.75 1.75 1.75 1.75 1.75 1.75 1.75 1.75 1.75 1.75 1.75 1.75 1.75 1.75 1.75 1.75 1.75 1.75 1.75 1.75 1.75 1.75 1.75 1.75 1.75 1.75 1.75 1.75 1.75 1.75 1.75 1.75 1.75 1.75 1.75 1.75 1.75 1.75 1.75 1.75 1.75 1.75 1.75 1.75 1.75 1.75 1.75 1.75 1.75 1.75 1.75 1.75 1.75 1.75 1.75 1.75 1.75 1.75 1.75 1.75 1.75 1.75 1.75 1.75 1.75 1.75 1.75 1.75 1.75 1.75 1.75 1.75 1.75 1.75 1.75 1.75 1.75 1.75 1.75 1.75 1.75 1.75 1.75 1.75 1.75 1.75 1.75 1.75 1.75 1.75 1.75 1.75 1.75 1.75 1.75 1.75 1.75 1.75 1.75 1.75 1.75 1.75 1.75 1.75 1.75 1.75 1.75 1.75 1.75 1.75 1.75 1.75 1.75 1.75 1.75 1.75 1.75 1.75 1.75 1.75 1.75 1.75 1.75 1.75 1.75 1.75 1.75 1.75 1.75 1.75 1.75 1.75 1.75 1.75 1.75 1.75 1.75 1.75 1.75 1.75 1.75 1.75 1.75 1.75 1.75 1.75 1.75 1.75 1.75 1.75 1.75 1.	Qatar First Bank (QFC)	0.00	1.23	7.08	0.20	0.72	1.23	الأول QFC
מוצרים (1908 מור שור שור של 199 מור שור שור שור שור של 199 מור שור שור של 199 מור שור שור של 199 מור שור של 199 מור של	National Leasing	0.00	0.69	46.20	-0.04	1.35	0.93	الاجارة
Imma	Dlala	0.00	1.25	37.95	0.10	2.59	1.47	دلالة
Banks Financial Services 2.85 1.65 15.42 0.69 4.73 0.69 5.60 16.50 10.50 10.50 10.50 10.50 10.50 10.50 10.50 10.50 10.50 10.50 10.50 10.50 10.50 10.50 10.50 10.50 10.50 10.50 10.50 10.50 10.50 10.50 10.50 10.50 10.50 10.50 10.50 10.50 10.50 10.50 10.50 10.50 10.50 10.50 10.50 10.50 10.50 10.50 10.50 10.50 10.50 10.50 10.50 10.50 10.50 10.50 10.50 10.50 10.50 10.50 10.50 10.50 10.50 10.50 10.50 10.50 10.50 10.50 10.50 10.50 10.50 10.50 10.50 10.50 10.50 10.50 10.50 10.50 10.50 10.50 10.50 10.50 10.50 10.50 10.50 10.50 10.50 10.50 10.50 10.50 10.50 10.50 10.50 10.50 10.50 10.50 10.50 10.50 10.50 10.50 10.50 10.50 10.50 10.50 10.50 10.50 10.50 10.50 10.50 10.50 10.50 10.50 10.50 10.50 10.50 10.50 10.50 10.50 10.50 10.50 10.50 10.50 10.50 10.50 10.50 10.50 10.50 10.50 10.50 10.50 10.50 10.50 10.50 10.50 10.50 10.50 10.50 10.50 10.50 10.50 10.50 10.50 10.50 10.50 10.50 10.50 10.50 10.50 10.50 10.50 10.50 10.50 10.50 10.50 10.50 10.50 10.50 10.50 10.50 10.50 10.50 10.50 10.50 10.50 10.50 10.50 10.50 10.50 10.50 10.50 10.50 10.50 10.50 10.50 10.50 10.50 10.50 10.50 10.50 10.50 10.50 10.50 10.50 10.50 10.50 10.50 10.50 10.50 10.50 10.50 10.50 10.50 10.50 10.50 10.50 10.50 10.50 10.50 10.50 10.50 10.50 10.50 10.50 10.50 10.50 10.50 10.50 10.50 10.50 10.50 10.50 10.50 10.50 10.50 10.50 10.50 10.50 10.50 10.50 10.50 10.50 10.50 10.50 10.50 10.50 10.50 10.50 10.50 10.50 10.50 10.50 10.50 10.50 10.50 10.50 10.50 10.50 10.50 10.50 10.50 10.50 10.50 10.50 10.50 10.50 10.50 10.50 10.50 10.50 10.50 10.50 10.50 10.50 10.50 10.5	Qatar Oman	1.59	0.72	117.38	0.02	0.93	0.63	قطروعمان
Zad Holding Company 3.75 3.26 24.21 0.69 5.60 16.50 راح Oatar German Co. Med 0.00 5.00 137.68 0.01 2.82 1.49 السليمال Salam International 0.00 0.54 18.29 0.05 1.36 0.75 PAPA Medicare 3.61 1.89 2.391 0.28 3.66 6.93 3.41 Chicard 3.61 1.89 2.391 0.80 9.99 19.50 3.45 1.61 1.61 1.61 1.61 1.61 1.61 1.61 1.61 1.61 1.61 1.61 1.61 1.61 1.61 1.61 1.61 1.61 1.61 1.61 1.61 1.61 1.61 1.61 1.61 1.61 1.61 1.61 1.61 1.61 1.61 1.61 1.61 1.61 1.61 1.61 1.61 1.61 1.61 1.61 1.61 1.61 1.61 1.61 1.61 1.61 1.61	Inma	0.97	1.92	26.25	0.11	2.57	5.17	إنماء
العلياة والمسال (العلياء العلياء العل	Banks & Financial Services	2.85	1.65	15.42	0.69	4.73		البنوك والخدمات المالية
Salam International 0.00 0.54 13.29 0.05 1.36 0.75 0.75 0.75 0.75 0.75 0.75 0.75 0.75 0.75 0.75 0.75 0.75 0.75 0.75 0.75 0.75 0.75 0.75 0.75 0.75 0.75 0.75 0.75 0.75 0.75 0.75 0.75 0.75 0.75 0.75 0.75 0.75 0.75 0.75 0.75 0.75 0.75 0.75 0.75 0.75 0.75 0.75 0.75 0.75 0.75 0.75 0.75 0.75 0.75 0.75 0.75 0.75 0.75 0.75 0.75 0.75 0.75 0.75 0.75 0.75 0.75 0.75 0.75 0.75 0.75 0.75 0.75 0.75 0.75 0.75 0.75 0.75 0.75 0.75 0.75 0.75 0.75 0.75 0.75 0.75 0.75 0.75 0.75 0.75 0.75 0.75 0.75 0.75 0.75 0.75 0.75 0.75 0.75 0.75 0.75 0.75 0.75 0.75 0.75 0.75 0.75 0.75 0.75 0.75 0.75 0.75 0.75 0.75 0.75 0.75 0.75 0.75 0.75 0.75 0.75 0.75 0.75 0.75 0.75 0.75 0.75 0.75 0.75 0.75 0.75 0.75 0.75 0.75 0.75 0.75 0.75 0.75 0.75 0.75 0.75 0.75 0.75 0.75 0.75 0.75 0.75 0.75 0.75 0.75 0.75 0.75 0.75 0.75 0.75 0.75 0.75 0.75 0.75 0.75 0.75 0.75 0.75 0.75 0.75 0.75 0.75 0.75 0.75 0.75 0.75 0.75 0.75 0.75 0.75 0.75 0.75 0.75 0.75 0.75 0.75 0.75 0.75 0.75 0.75 0.75 0.75 0.75 0.75 0.75 0.75 0.75 0.75 0.75 0.75 0.75 0.75 0.75 0.75 0.75 0.75 0.75 0.75 0.75 0.75 0.75 0.75 0.75 0.75 0.75 0.75 0.75 0.75 0.75 0.75 0.75 0.75 0.75 0.75 0.75 0.75 0.75 0.75 0.75 0.75 0.75 0.75 0.75 0.75 0.75 0.75 0.75 0.75 0.75 0.75 0.75 0.75 0.75 0.75 0.75 0.75 0.75 0.75 0.75 0.75 0.75 0.75 0.75 0.75 0.75 0.75 0.75 0.75 0.75 0.75 0.75 0.75 0.75 0.75 0.75 0.75 0.75 0.75 0.75 0.75 0.75 0.75 0.75 0.75 0.75 0.75 0.75 0.75 0.75 0.75 0.75 0.75 0.75 0.75 0.75 0.75 0.75 0.75 0.75 0.75 0.75 0.75 0.75 0.75 0.75	Zad Holding Company	3.75	3.26	24.21	0.69	5.60	16.50	زاد
Medicare 3.61 1.89 23.91 0.28 3.66 6.93 ألاغاليا Cinema 1.74 1.57 84.18 0.03 2.24 3.45 3.45 1.54 0.51 6.61 3.65 2.83 0.98 9.09 19.50 2.51 6.61 2.88 18.30 0.98 9.09 19.50 2.51 1.64 2.51 1.64 2.51 2.51 1.64 2.51 2.51 1.64 2.51 2.51 1.64 2.51 2.51 1.64 2.51 2.51 1.64 2.51 2.51 2.52 1.798 0.98 7.75 1.710 1.64 1.64 2.61 1.53 3.86 0.07 1.19 1.79 1.74 1.74 1.74 1.74 1.74 1.74 1.74 1.74 1.74 1.74 1.74 1.74 1.74 1.74 1.74 1.74 1.74 1.74 1.74 1.74 1.74 1.74 1.74 1.74 1.74 1.74 </td <td>Qatar German Co. Med</td> <td>0.00</td> <td>5.00</td> <td>137.63</td> <td>0.01</td> <td>0.28</td> <td>1.49</td> <td>الطبية</td>	Qatar German Co. Med	0.00	5.00	137.63	0.01	0.28	1.49	الطبية
Cinema 1,74 1,57 84.18 0.03 2,24 3.45 السينيا Gatar Fuel 3.90 2,12 18.53 0.98 9.09 19.50 19.50 19.50 19.50 19.50 19.50 19.50 19.50 19.51 19.61 19.61 19.61 19.61 19.61 19.61 19.61 19.61 19.61 19.61 19.61 19.61 19.61 19.61 19.61 19.61 19.61 19.61 19.61 19.61 19.61 19.61 19.61 19.61 19.61 19.61 19.61 19.61 19.61 19.61 19.61 19.61 19.61 19.61 19.61 19.61 19.61 19.61 19.61 19.61 19.61 19.61 19.61 19.61 19.61 19.61 19.61 19.61 19.61 19.61 19.61 19.61 19.61 19.61 19.61 19.61 19.61 19.61 19.61 19.61 19.61 19.61 19.61 19.61 19.	Salam International	0.00	0.54	18.29	0.05	1.36	0.75	السلام
Data Fuel 3.90 2.12 18.53 9.98 9.99 19.50 كال المراح ا	Medicare	3.61	1.89	23.91	0.28	3.66	6.93	الرعاية
المراع ال	Cinema	1.74	1.57	84.18	0.03	2.24	3.45	االسينما
Mannai Corp. 3.66 2.88 133.07 0.61 4.81 8.20 8.20 8.20 17.98 17.98 17.50 17.10 17.98 17.50 17.10 17.99 17.99 17.99 17.99 17.99 17.99 17.99 17.99 17.99 17.99 17.99 17.99 17.99 17.99 17.99 17.99 17.99 17.99 17.99 17.99 17.99 17.99 17.99 17.99 17.99 17.99 17.99 17.99 17.99 17.99 17.99 17.99 17.99 17.99 17.99 17.99 17.99 17.99 17.99 17.99 17.99 17.99 17.99 17.99 17.99 17.99 17.99 17.99 17.99 17.99 17.99 17.99 17.99 17.99 17.99 17.99 17.99 17.99 17.99 17.99 17.99 17.99 17.99 17.99 17.99 17.99 17.99 17.99 17.99 17.99 17.99 17.99 17.99 17.99 17.99 17.99 17.99 17.99 17.99 17.99 17.99 17.99 17.99 17.99 17.99 17.99 17.99 17.99 17.99 17.99 17.99 17.99 17.99 17.99 17.99 17.99 17.99 17.99 17.99 17.99 17.99 17.99 17.99 17.99 17.99 17.99 17.99 17.99 17.99 17.99 17.99 17.99 17.99 17.99 17.99 17.99 17.99 17.99 17.99 17.99 17.99 17.99 17.99 17.99 17.99 17.99 17.99 17.99 17.99 17.99 17.99 17.99 17.99 17.99 17.99 17.99 17.99 17.99 17.99 17.99 17.99 17.99 17.99 17.99 17.99 17.99 17.99 17.99 17.99 17.99 17.99 17.99 17.99 17.99 17.99 17.99 17.99 17.99 17.99 17.99 17.99 17.99 17.99 17.99 17.99 17.99 17.99 17.99 17.99 17.99 17.99 17.99 17.99 17.99 17.99 17.99 17.99 17.99 17.99 17.99 17.99 17.99 17.99 17.99 17.99 17.99 17.99 17.99 17.99 17.99 17.99 17.99 17.99 17.99 17.99 17.99 17.99 17.99 17.99 17.99 17.99 17.99 17.99 17.99 17.99 17.99 17.99 17.99 17.99 17.99 17.99 17.99 17.99 17.99 17.99 17.99 17.99 17.99 17.99 17.99 17.99 17.99 17.99 17.99 17.99 17.99 17.99 17.99 17.99 17.99 17.99 17.99 17.99 17.99 17.99 17.99 17.99 17.99 17.99 17	Qatar Fuel	3.90	2.12	18.53	0.98	9.09	19.50	قطر للوقود
المراق	Widam	0.00	1.72	0.00	-0.37	1.54	2.51	ودام
المراق	Mannai Corp.	3.66	2.88	133.07	0.61	4.81	8.20	مجمع المناعي
Consumer Goods & Services 3.82 1.95 19.55 0.34 3.50 الخدامات والسلع الاستهلاكية Ind. Manf. Co. 3.57 0.95 9.47 0.29 3.57 3.56 التحويلة Industrice 0.29 3.57 3.56 3.56 Industrice 1.50 0.04 4.67 4.60 4.60 1.60 1.60 1.60 1.60 1.60 1.60 1.60 1.60 1.60 1.60 1.60 1.60 1.60 1.60 1.60 1.60 1.60 1.60 1.60 1.60 1.60 1.60 1.60 1.60 1.60 1.60 1.60 1.60 1.60 1.60 1.60 1.60 1.60 1.60 1.60 1.60 1.60 1.60 1.60 1.60 1.60 1.60 1.60 1.60 1.60 1.60 1.60 1.60 1.60 1.60 1.60 1.60 1.60 1.60 1.60 1.60 1.60 1.60 1.60 1.60 1.60 1.60 1.60	Al Meera	5.26	2.25	17.98	0.98	7.75	17.10	
المنافرة العلم المالة	Baladna	2.96	1.53	38.86	0.07	1.19	1.79	
National Cement Co. 6.52 0.98 13.18 0.34 4.67 4.60 1.0 Industries Qatar 6.25 2.39 10.19 1.34 6.53 15.99 1.0 Committee Color 1.33 21.08 0.03 0.92 1.73 1.0 Color 1.34 1.35 1.0 1.34 1.0 1.0 Color 1.35 1.0 1.34 1.0 1.0 Color 1.35 1.0 1.0 1.0 Color 1.35 1.0 1.0 1.0 Color 1.35 1.0	Consumer Goods & Services	3.82	1.95	19.55	0.34	3.50		الخدمات والسلع الاستهلاكية
Industries Qatar 6.25 2.39 10.19 1.34 6.53 15.99 1.019 1.010 1.010 1.010 1.010 1.010 1.010 1.010 1.010 1.010 1.010 1.010 1.010 1.010 1.010 1.010 1.010 1.010 1.010 1.010 1.010 1.010 1.010 1.010 1.010 1.010 1.010 1.010 1.010 1.010 1.010 1.010 1.010 1.010 1.010 1.010 1.010 1.010 1.010 1.010 1.010 1.010 1.010 1.010 1.010 1.010 1.010 1.010 1.010 1.010 1.010 1.010 1.010 1.010 1.010 1.010 1.010 1.010 1.010 1.010 1.010 1.010 1.010 1.010 1.010 1.010 1.010 1.010 1.010 1.010 1.010 1.010 1.010 1.010 1.010 1.010 1.010 1.010 1.010 1.010 1.010 1.010 1.010 1.010 1.010 1.010 1.010 1.010 1.010 1.010 1.010 1.010 1.010 1.010 1.010 1.010 1.010 1.010 1.010 1.010 1.010 1.010 1.010 1.010 1.010 1.010 1.010 1.010 1.010 1.010 1.010 1.010 1.010 1.010 1.010 1.010 1.010 1.010 1.010 1.010 1.010 1.010 1.010 1.010 1.010 1.010 1.010 1.010 1.010 1.010 1.010 1.010 1.010 1.010 1.010 1.010 1.010 1.010 1.010 1.010 1.010 1.010 1.010 1.010 1.010 1.010 1.010 1.010 1.010 1.010 1.010 1.010 1.010 1.010 1.010 1.010 1.010 1.010 1.010 1.010 1.010 1.010 1.010 1.010 1.010 1.010 1.010 1.010 1.010 1.010 1.010 1.010 1.010 1.010 1.010 1.010 1.010 1.010 1.010 1.010 1.010 1.010 1.010 1.010 1.010 1.010 1.010 1.010 1.010 1.010 1.010 1.010 1.010 1.010 1.010 1.010 1.010 1.010 1.010 1.010 1.010 1.010 1.010 1.010 1.010 1.010 1.010 1.010 1.010 1.010 1.010 1.010 1.010 1.010 1.010 1.010 1.010 1.010 1.010 1.010 1.010 1.010 1.010 1.010 1.010 1.010 1.010 1.010 1.010 1.010 1.010 1.010 1.010 1.010 1.010 1.010 1.010 1.010 1.010 1.010 1.010 1.010 1.010 1.010 1.010 1.010 1.010 1.01	Ind. Manf. Co.	3.37	0.95	9.47	0.29	3.57	3.56	التحويلية
Industries Qatar 6.25 2.39 10.19 1.34 6.53 15.99 المستثمرية 1.10 1.33 21.08 0.03 0.92 1.73 1.73 1.74 1.74 1.74 1.74 1.74 1.74 1.74 1.74 1.74 1.74 1.74 1.74 1.74 1.74 1.74 1.74 1.74 1.74 1.74 1.74 1.74 1.74 1.74 1.74 1.74 1.74 1.74 1.74 1.74 1.74 1.74 1.74 1.74 1.74 1.74 1.74 1.74 1.74 1.74 1.74 1.74 1.74 1.74 1.74 1.74 1.74 1.74 1.74 1.74 1.74 1.74 1.74 1.74 1.74 1.74 1.74 1.74 1.74 1.74 1.74 1.74 1.74 1.74 1.74 1.74 1.74 1.74 1.74 1.74 1.74 1.74 1.74 1.74 1.74 1.74 1.74 1.74 1.74 1.74 1.74 1.74 1.74 1.74 1.74 1.74 1.74 1.74 1.74 1.74 1.74 1.74 1.74 1.74 1.74 1.74 1.74 1.74 1.74 1.74 1.74 1.74 1.74 1.74 1.74 1.74 1.74 1.74 1.74 1.74 1.74 1.74 1.74 1.74 1.74 1.74 1.74 1.74 1.74 1.74 1.74 1.74 1.74 1.74 1.74 1.74 1.74 1.74 1.74 1.74 1.74 1.74 1.74 1.74 1.74 1.74 1.74 1.74 1.74 1.74 1.74 1.74 1.74 1.74 1.74 1.74 1.74 1.74 1.74 1.74 1.74 1.74 1.74 1.74 1.74 1.74 1.74 1.74 1.74 1.74 1.74 1.74 1.74 1.74 1.74 1.74 1.74 1.74 1.74 1.74 1.74 1.74 1.74 1.74 1.74 1.74 1.74 1.74 1.74 1.74 1.74 1.74 1.74 1.74 1.74 1.74 1.74 1.74 1.74 1.74 1.74 1.74 1.74 1.74 1.74 1.74 1.74 1.74 1.74 1.74 1.74 1.74 1.74 1.74 1.74 1.74 1.74 1.74 1.74 1.74 1.74 1.74 1.74 1.74 1.74 1.74 1.74 1.74 1.74 1.74 1.74 1.74 1.74 1.74 1.74 1.74 1.74 1.74 1.74 1.74 1.74 1.74 1.74 1.74 1.74 1.74 1.74 1.74 1.74 1.74 1.74 1.74 1.74 1.74 1.74 1.74 1.74 1.74 1.74 1.74 1.74 1.74 1.74 1.74 1.74 1.74 1.74 1.74 1.74 1.74 1.74 1.74 1.74 1.74 1.74 1.74 1.74 1.74 1.74 1.74 1.74 1.74 1.74 1.74 1.74	National Cement Co.	6.52	0.98	13.18	0.34	4.67	4.60	الاسمنت
The Investors 0.00 1.33 21.08 0.03 0.92 1.73 1.74 Investors 1.16 1.174 1.174 1.174 1.174 1.174 1.174 1.174 1.174 1.174 1.174 1.174 1.174 1.174 1.174 1.174 1.174 1.175 1.175 1.175 1.175 1.175 1.175 1.175 1.175 Investment Holding 0.00 0.94 11.89 0.03 1.75 1.75 1.79 Investment Holding 0.00 1.33 21.08 0.03 0.92 1.73 2.175 1.79 Investment Holding 0.00 1.33 21.08 0.03 0.92 1.73 1.75 Investment Holding 0.00 4.78 1.39 8.37 0.15 1.14 1.68 Industrials 1.14 1.68 Industrials 1.14 1.68 Industrials 1.14 1.68 Industrials 1.14 1.15 1.14 1.15 Industrials 1.15 1.15 1.14 1.15 Industrials 1.15 1.15 1.15 1.15 1.15 Industrials 1.15 1.15 1.15 1.15 1.15 Industrials 1.15 1.15 1.15 1.15 Industrials 1.15 1.15 Industrials 1.15 1.15 Industrials 1.15 1.15 Industrials Industrials 1.15 Industrials Industrials 1.15 Industrials Indus	Industries Qatar	6.25	2.39	10.19	1.34	6.53	15.99	صناعات قطر
Aamal 4.74 0.85 18.78 0.05 1.25 1.06 الخليج الداقية Gulf International 0.00 0.94 11.89 0.03 1.75 1.79 الحاليات Investment Holding 0.00 1.33 21.08 0.03 0.92 1.73 المعادل القاطة Investment Holding 0.00 1.33 21.08 0.03 0.92 1.73 1.73 المعادل القاطة 1.73 المعادل القاطة 1.73 1.73 1.74 1.74 1.74 1.74 1.74 1.74 1.74 1.74 1.74 1.74 1.74 1.74 1.74 1.74 1.74 1.74 1.74 1.74 1.74 1.74 1.74 1.74 1.74 1.74 1.74 1.74 1.74 1.74 1.74 1.74 1.74 1.74 1.74 1.74 1.74 1.74 1.74 1.74 1.74 1.74 1.74 1.74 1.74 1.74 1.74 1.74 1.74 1.74 1.74 1.74 1.74 1.74 1.74 1.74 1.74 1.74 1.74					0.03			المستثمرين
Gulf International 0.00 0.94 11.89 0.03 1.75 1.79 الخليج الدولية Mesaieed 4.89 1.65 14.93 0.15 1.36 2.25 1.73 Induction 0.00 1.33 21.08 0.03 0.92 1.73 1.73 QAMCO 4.78 1.39 8.37 0.15 1.14 1.68 2.60 Industrials 5.42 1.84 11.13 0.37 2.63 1.73 1.73 1.74 1.68 1.75 1.74 1.68 2.75 1.74 1.68 2.75 1.74 1.68 2.75 1.73 1.74 1.74 1.68 2.75 1.74 1.78 1.75 1.78 0.15 2.38 2.05 1.72 1.73 1.74 1.74 1.74 1.74 1.74 1.74 1.74 1.74 1.74 1.74 1.74 1.74 1.74 1.74 1.74 1.74 1.74 1.74 1.74 1.74 1.74	Electricity & Water	4.12	1.46	13.87	1.33	10.74	19.44	كهرياء وماء
Mesaieed 4.89 1.65 14.93 0.15 1.36 2.25 سسيميد Investment Holding 0.00 1.33 21.08 0.03 0.92 1.73 1.84 1.65 1.42 1.84 1.14 1.68 2.05 1.04 1.06 1.01 1.01 1.02 1.02 1.02 1.02 1.02 1.02 1.02 1.02 1.02 1.02 1.02 1.02 1.02 1.02 1.02 1.02 1.02 1.02 1.02 1.02 1.02 1.02 1.02 1.02 1.02 1.02 1.02 1.02 1.03 1.02 1.03 1.02 1.02 1.03 1.02 1.03 1.02 1.03 1.02 1.03 1.02 1.03 1.02 1.03 1.02 1.03 1.02 1.03 1.02 1.03 1.02 1.03 1.02 1.03 1.02 1.03 1.02 1.02 1.02 1.02 1.02 1.02 1.02 1.02 1	•	4.74	0.85		0.05	1.25	1.06	
Mesaieed 4.89 1.65 14.93 0.15 1.36 2.25 سسيميد Investment Holding 0.00 1.33 21.08 0.03 0.92 1.73 1.84 1.65 1.42 1.84 1.14 1.68 2.05 1.04 1.06 1.01 1.01 1.02 1.02 1.02 1.02 1.02 1.02 1.02 1.02 1.02 1.02 1.02 1.02 1.02 1.02 1.02 1.02 1.02 1.02 1.02 1.02 1.02 1.02 1.02 1.02 1.02 1.02 1.02 1.02 1.03 1.02 1.03 1.02 1.02 1.03 1.02 1.03 1.02 1.03 1.02 1.03 1.02 1.03 1.02 1.03 1.02 1.03 1.02 1.03 1.02 1.03 1.02 1.03 1.02 1.03 1.02 1.03 1.02 1.02 1.02 1.02 1.02 1.02 1.02 1.02 1	Gulf International	0.00	0.94	11.89	0.03	1.75	1.79	الخليج الدولية
المكود ا	Mesaieed	4.89	1.65	14.93	0.15	1.36	2.25	_
المكود ا	Investment Holding	0.00	1.33	21.08	0.03	0.92	1.73	استثمار القابضة
Industrials 5.42 1.84 11.13 0.37 2.63 Qatar Insurance 4.65 0.77 11.98 0.16 3.40 2.15 قطر Doha Insurance 5.85 0.86 9.61 0.15 2.38 2.05 2.05 General Insurance 0.00 0.28 23.25 0.11 5.86 1.67 1.67 Alkhaleej Takaful 2.86 1.22 15.59 0.16 2.07 2.63 8.66 Islamic Insurance 4.62 2.95 11.99 0.57 2.83 8.66 1.22 1.44 1.44 1.44 1.44 1.44 1.44 1.44 1.44 1.44 1.44 1.44 1.44 1.44 1.44 1.44 1.44 1.44 1.44 1.44 1.44 1.44 1.44 1.44 1.44 1.44 1.44 1.44 1.44 1.44 1.44 1.44 1.44 1.44 1.44 1.44 1.44 1.44 1.44 1.44 <td>•</td> <td></td> <td></td> <td></td> <td>0.15</td> <td></td> <td>1.68</td> <td>قامكو</td>	•				0.15		1.68	قامكو
Doha Insurance 5.85 0.86 9.61 0.15 2.38 2.05 كالتوصة كالت	Industrials							الصناعات
General Insurance 0.00 0.28 23.25 0.11 5.86 1.67 أعامة Alkhaleej Takaful 2.86 1.22 15.59 0.16 2.07 2.63 لاخليج التكافلي Islamic Insurance 4.62 2.95 11.99 0.57 2.83 8.66 8.66 Icolor Market 4.85 3.08 19.62 0.30 1.77 4.54 4.54 Insurance 4.66 0.80 0.00 0.22 2.47 1.60 1.60 United Dev. Company 3.72 0.48 14.76 0.09 3.11 1.48 1.48 Barwa 5.03 0.65 12.09 0.29 5.36 3.48 3.48 Ezdan Holding 0.00 0.93 209.82 0.00 1.22 1.18 1.64 Mazaya 0.00 0.97 0.00 -0.21 0.85 0.85 0.85 Mazaya 0.00 0.97 0.00 -0.21 0.85 0.85 0.85 Real Estate 3.74 0.60 14.72 0.04 1.86 1.03 Ooredoo Vodafone Qatar 3.50 1.55 15.71 0.08 1.09 1.72 1.18 1.15	Qatar Insurance	4.65	0.77	11.98	0.16	3.40	2.15	قطر
Alkhaleej Takaful 2.86 1.22 15.59 0.16 2.07 2.63 لاطلاح المسلامية Islamic Insurance 4.62 2.95 11.99 0.57 2.83 8.66 New Composition QLM 4.85 3.08 19.62 0.30 1.77 4.54 4.94 Augusta 4.66 0.80 0.00 0.22 2.47 1.48 1.44 United Dev. Company 3.72 0.48 14.76 0.09 3.11 1.48 1.48 1.46 1.48 1.44 1.44 1.44 1.44 1.44 1.44 1.44 1.44 1.44 1.44 1.44 1.44 1.44 1.44 1.44 1.44 1.44 1.44 1.44 1.44 1.44 1.44 1.44 1.44 1.44 1.44 1.44 1.44 1.44 1.44 1.44 1.44 1.44 1.44 1.44 1.44 1.44 1.44 1.44 1.44 1.44 1.44 1.44 1.44 1.44 1.44 1.44 1.44 1.44 1.44 1.44 1.44 <td>Doha Insurance</td> <td>5.85</td> <td>0.86</td> <td>9.61</td> <td>0.15</td> <td>2.38</td> <td>2.05</td> <td>الدوحة</td>	Doha Insurance	5.85	0.86	9.61	0.15	2.38	2.05	الدوحة
الأساركمية العلامة المعادلة العلامة العلامة المعادلة العلامة العلامة المعادلة العلامة ال	General Insurance	0.00	0.28	23.25	0.11	5.86	1.67	العامة
الأسلامية العلقات العالمية العلقات العالمية العلقات العالمية العلقات العالمية العلقات	Alkhaleej Takaful	2.86	1.22	15.59	0.16	2.07	2.63	الخليج التكافلي
التأمين البتامين البتامين المتحدة للتأمين المتحدة للتأمين المتحدة للتأمين المتحدة للتأمين المتحدة للتنمية المتحدة المتحددة	Islamic Insurance	4.62	2.95	11.99	0.57	2.83	8.66	
التأمين البتامين البتامين المتحدة للتأمين المتحدة للتأمين المتحدة للتأمين المتحدة للتأمين المتحدة للتنمية المتحدة المتحددة	QLM	4.85	3.08	19.62	0.30	1.77	4.54	كيو إل إم
United Dev. Company 3.72 0.48 14.76 0.09 3.11 1.48 المتحدة للتنمية Barwa 5.03 0.65 12.09 0.29 5.36 3.48 9.00 بوان القابضة 0.00 0.93 209.82 0.00 1.22 1.18 1.18 Mazaya 0.00 0.97 0.00 -0.21 0.85 0.85 0.85 Real Estate 3.74 0.60 14.72 0.04 1.86 ———————————————————————————————————	Insurance	4.66	0.80	0.00	0.22	2.47		
Barwa 5.03 0.65 12.09 0.29 5.36 3.48 3.48 Ezdan Holding 0.00 0.93 209.82 0.00 1.22 1.18 3.14 Mazaya 0.00 0.97 0.00 -0.21 0.85 0.85 0.85 Real Estate 3.74 0.60 14.72 0.04 1.86 ———————————————————————————————————							1.48	
Ezdan Holding 0.00 0.93 209.82 0.00 1.22 1.18 إذان القابضة Mazaya 0.00 0.97 0.00 -0.21 0.85 0.85 0.85 Real Estate 3.74 0.60 14.72 0.04 1.86 0.01 0.63 10.30 Ocredoo Vodedoo 2.91 1.39 11.56 0.01 6.63 10.30 Ocredoo Vodafone Qatar 3.50 1.55 15.71 0.08 1.09 1.72 1.72 Telecoms 3.14 1.52 12.00 0.19 3.47 1.04 1.04 1.04 Gulf Navigation 2.96 0.72 12.50 0.64 12.96 10.13 3.53 4.25 3.41 Gulf warehousing Co 2.35 1.15 10.61 0.38 3.53 4.25 4.15 3.41 Nakilat 2.89 2.10 15.47 0.24 1.58 4.15 4.15 4.15 Transportation 2.92 1.31 13.75 0.32 3.52 3.52	. ,	5.03			0.29	5.36	3.48	ير وة
Mazaya 0.00 0.97 0.00 -0.21 0.85 0.85 0.85 Real Estate 3.74 0.60 14.72 0.04 1.86 1.86 1.30 Ooredoo Ooredoo 2.91 1.39 11.56 0.01 6.63 10.30 Ooredoo Vodafone Qatar 3.50 1.55 15.71 0.08 1.09 1.72 1.72 Vodafone Qatar 3.14 1.52 12.00 0.19 3.47 1.01 1.01 1.01 1.01 1.01 1.01 1.01 1.01 1.01 1.01 1.01 1.01 1.01 1.01 1.01 1.01 1.01 1.01 1.01 1.01 1.01 1.01 1.01 1.01 1.01 1.01 1.01 1.01 1.01 1.01 1.01 1.01 1.01 1.01 1.01 1.01 1.01 1.01 1.01 1.01 1.01 1.01 1.01 1.01 1.01 1.01 1.01 1.01 1.01 1.01 1.01 1.01 1.01 1.01 1.01 1.01 1.01 1.01 1.01 1.01 1.01 1.01 1.01 1.01 1.01 1.01 1.01 1.01 <t< td=""><td>Ezdan Holding</td><td></td><td></td><td></td><td></td><td></td><td></td><td></td></t<>	Ezdan Holding							
Real Estate 3.74 0.60 14.72 0.04 1.86 1.86 Ooredoo 2.91 1.39 11.56 0.01 6.63 10.30 Ooredoo Vodafone Qatar 3.50 1.55 15.71 0.08 1.09 1.72 1.72 Vodafone Qatar 3.14 1.52 12.00 0.19 3.47 1.13 1.14 Qatar Navigation 2.96 0.72 12.50 0.64 12.96 10.13 11.13 Gulf warehousing Co 2.35 1.15 10.61 0.38 3.53 4.25 4.25 Nakilat 2.89 2.10 15.47 0.24 1.58 4.15 4.15 Transportation 2.92 1.31 13.75 0.32 3.52 3.52	•	0.00	0.97	0.00	-0.21	0.85	0.85	
Ooredoo 2.91 1.39 11.56 0.01 6.63 10.30 Ooredoo Vodafone Qatar 3.50 1.55 15.71 0.08 1.09 1.72 1.72 0.72 1.52 12.00 0.19 3.47 3.47 1.52 1.52 1.50 0.64 12.96 10.13 1.54 1.54 1.54 1.55 1.55 1.55 1.55 1.55 1.55 1.55 1.55 1.55 1.55 1.55 1.55 1.55 1.55 1.55 1.55 1.55 1.55 1.55 1.55 1.55 1.55 1.55 1.55 1.55 1.55 1.55 1.55 1.55 1.55 1.55 1.55 1.55 1.55 1.55 1.55 1.55 1.55 1.55 1.55 1.55 1.55 1.55 1.55 1.55 1.55 1.55 1.55 1.55 1.55 1.55 1.55 1.55 1.55 1.55 1.55 1.55 1.55 1.55 1.55 1.55 1.55 1.55 1.55 1.55 1.55 1.55 1.55 1.55 1.55 1.55 1.55 1.55 1.55 1.55 1.55 1.55 1.55 1.55 1.55		3.74		14.72	0.04			العقارات
Vodafone Qatar 3.50 1.55 15.71 0.08 1.09 1.72 1.72 Telecoms 3.14 1.52 12.00 0.19 3.47 1.01 1.01 Qatar Navigation 2.96 0.72 12.50 0.64 12.96 10.13 10.13 Gulf warehousing Co 2.35 1.15 10.61 0.38 3.53 4.25 4.25 Nakilat 2.89 2.10 15.47 0.24 1.58 4.15 4.15 Transportation 2.92 1.31 13.75 0.32 3.52 3.52							10.30	
Telecoms 3.14 1.52 12.00 0.19 3.47 3.47 الأصالات Qatar Navigation 2.96 0.72 12.50 0.64 12.96 10.13 10.13 Gulf warehousing Co 2.35 1.15 10.61 0.38 3.53 4.25 4.25 Nakilat 2.89 2.10 15.47 0.24 1.58 4.15 4.15 Transportation 2.92 1.31 13.75 0.32 3.52 3.52								
Qatar Navigation 2.96 0.72 12.50 0.64 12.96 10.13 Gulf warehousing Co 2.35 1.15 10.61 0.38 3.53 4.25 Nakilat 2.89 2.10 15.47 0.24 1.58 4.15 Transportation 2.92 1.31 13.75 0.32 3.52								
Gulf warehousing Co 2.35 1.15 10.61 0.38 3.53 4.25 Nakilat 2.89 2.10 15.47 0.24 1.58 4.15 Transportation 2.92 1.31 13.75 0.32 3.52							10.13	
Nakilat 2.89 2.10 15.47 0.24 1.58 4.15 Transportation 2.92 1.31 13.75 0.32 3.52	•							
Transportation 2.92 1.31 13.75 0.32 3.52	Ü							-
							13	
								, J

Source: Refinitiv Eikon; Note: The above-mentioned indicators were calculated according to the latest reliable financial data.

DISCLAIMER

It is understood that any opinions expressed by Commercial Bank Financial Services or its affiliates as to the commentary, market information, and future direction of prices of specific securities reflects the views of the individual analyst who issued them, and not necessarily represent the views of Commercial Bank Financial Services or its affiliates in any way. In no event shall CBFS or its affiliates have any liability for any direct or indirect losses incurred in connection with any decision made, action or inaction taken by any party in reliance upon the information provided in this materials or for any delays, inaccuracies, errors in, or omissions of the said information.



Contact: Commercial Bank Financial Services Dealing Room +974 - 44495050 www.cbfin.ga